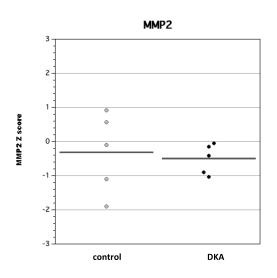
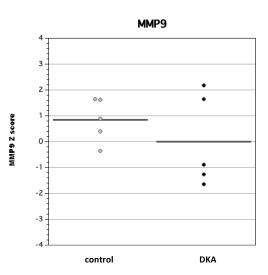
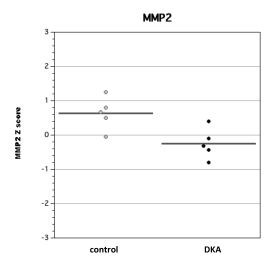
## **Supplemental Figure 2.**

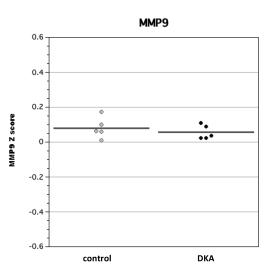
## Serum matrix metalloproteinase concentrations in adult rats with and without DKA as juveniles





## Brain matrix metalloproteinase concentrations in adult rats with and without DKA as juveniles\*





<sup>\*</sup>Brain MMP2 DKA vs hyperglycemic control p=0.001 [Mean difference (95%CI) = -0.88 (-1.42, -0.35)]